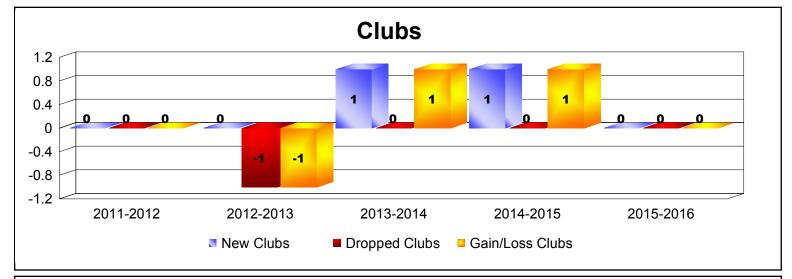
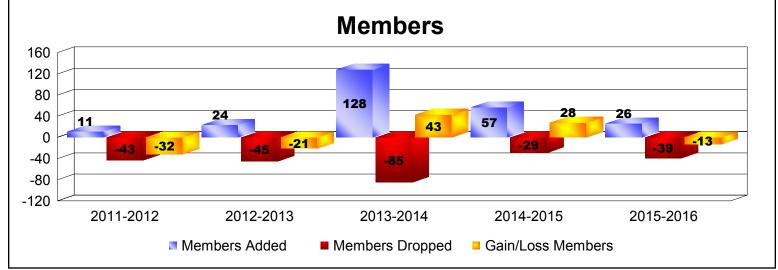
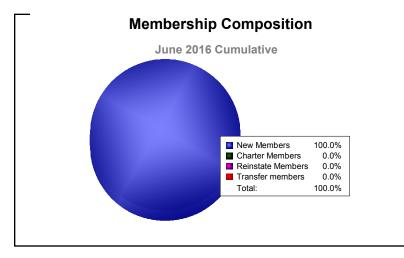
District 131

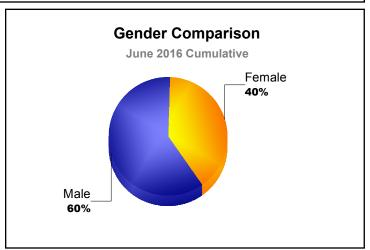
As of June 2016 Cumulative

Year	New Clubs	Dropped Clubs	Gain/ Loss Clubs	New Members	Charter Members	Reinstate Members	Transfer Members	Total Member Added	Total Members Dropped	Gain/ Loss Members
2011-2012	0	0	0	11	0	0	0	11	-43	-32
2012-2013	0	-1	-1	24	0	0	0	24	-45	-21
2013-2014	1	0	1	67	32	29	0	128	-85	43
2014-2015	1	0	1	35	21	1	0	57	-29	28
2015-2016	0	0	0	26	0	0	0	26	-39	-13
Average	0	0	0	33	11	6	0	49	-48	1









MBR0065 Page 1 of 1 9/15/2016 10:45:39AM